# Año Nuevo State Park Teacher's Guide

**Elephant Seal Molting Season** 

April 1 – November 30



**California State Parks** 

The Año Nuevo State Park Teachers Guide is designed to provide you with information to successfully bringing your group to the park

Our hope is that, by drawing on the information provided, you will be able to tailor your individual class needs to achieve the most rewarding visit possible.

It is of the utmost importance that you fully realize you are entering a nature wildlife area and the potential dangers that presents.

Your attention to the safety aspects of this document is paramount.

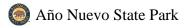
© California State Parks, 2012 All right reserved

No part of this *Guide* may be reproduced for sale.

Teachers and others leading groups within Año Nuevo State Park may copy all or part of the *Guide* for their use.

This *Guide* may be downloaded from the internet at <a href="https://www.parks.ca.gov/AnoNuevo">www.parks.ca.gov/AnoNuevo</a>

Cover Photo by Ranger Frank Balthis, Año Nuevo State Park



## **Acknowledgements**

This guide was researched, complied, written and edited by the following persons. Año Nuevo State Park wishes to thank each of them for their individual and collective contributions.

#### Año Nuevo State Park Teachers Guide Team

Michael Merritt, Interpreter I, Año Nuevo State Park Rodger Alsobrook, Docent, Año Nuevo State Park Julie Barrow, Docent Coordinator, Año Nuevo State Park

#### **Production**

California State Parks

#### Photography

All photos are courtesy of California State Parks and may be reproduced for classroom use only.

## **Table of Contents**

Introduction	1
Directions to Año Nuevo State park	2
Park Facilities	3
School Group Tour Opportunities	4
Molting Season Seal Viewing (April 1 - November 30)	
Arrival at Park	
Docent-Led Group Tour	7
Staging Area	
Danger Alerts	
Parking Fees	8
Contact Info	
What to Bring	9
What Not to Bring	
Overall Trip Planning	
Checklist for Teacher Prep	
Checklist for Student/Parent Prep	

## Introduction

Fifty-five miles south of San Francisco and the Golden Gate Bridge, a low, rocky windswept point juts out into the Pacific Ocean. This promontory was named Punta del Año Nuevo (New Year's Point) for the day Don Sebastian Vizcaino first sighted it on January 3, 1603.

Originally Año Nuevo was home to some of the first humans to inhabit the North American continent over 6000 years ago. Their village sites, in the form of kitchen middens, are still visible today. Año Nuevo was an important locale during the Spanish settlement period of the 1700's. Año Nuevo and its native peoples, the Quiroste, who are now known as part of the Ohlone, hosted explorers and missionaries such as Captain Gaspar de Portola and Father Juan Crespi. Originally pristine grassland along the San Mateo coast, Año Nuevo was converted to cattle ranches in support of the missionary system. Later it was converted to dairy farming in support of the cheese industry.

For the naturalist Año Nuevo holds a treasure chest of gems. Overhead the Harrier hawks are joined by kites and turkey vultures. There are over 300 species of birds that nest or visit during their migrations. Land mammals include bobcat, coyote, mountain lion, mule deer, bush rabbits and voles. Western fence lizards abound on the trail, the endangered San Francisco garter snakes and red legged frog make their homes in and around the pond. The vast *variety* of flora affords a "hands on" discussion of native versus invasive plant life.

Between December and late March, northern elephant seals come ashore to rest, mate and give birth on the beaches, sand dunes and nearby offshore island. The sight of huge males elephants seals battling for mating rights is a unique and unforgettable natural spectacle that thousands of visitors come to witness each year.

Año Nuevo State Park is truly a park of many faces...enjoy one aspect or touch on them all.

#### Welcome

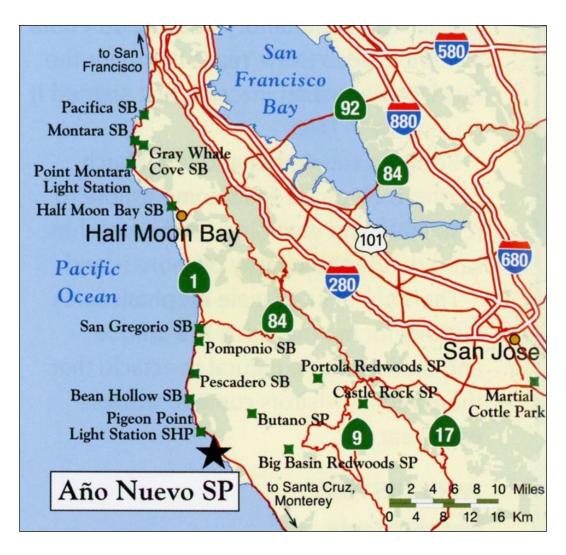


### **Directions to Año Nuevo State Park**

Año Nuevo State Park is located on Highway 1, approximately 20 miles north of Santa Cruz and 25 miles south of Half Moon Bay. Travel time from San Francisco or the midpeninsula is about 1.5 hours; from San Jose/South Bay Area about 1.25 hours; from East Bay is about 2 hours. Allow extra time during rainy/foggy or otherwise poor weather conditions.



**Note**: Weather conditions on the coast are almost always radically different than the Bay Area. Check your local weather sources before departure. Allow enough time for a safe journey.



### **Park Facilities**

The buildings and surrounding grounds comprising the headquarters of Año Nuevo State Park were once part of the historic Dickerman/Steele Ranch known as the Cypress Dairy. In 2008 these buildings were restored and now serve visitors in a new capacity.



Marine Education Center (MEC) Once a dairy barn, it now contains educational displays about the elephant seals; the island foghorn/light station history; the bird, marine and land animals living within the park; the early Ohlone inhabitants; and the Steele family, who farmed the property through the 1950's.

The MEC also houses the park Bookstore. The store offers a variety of educational materials, souvenirs, light clothing, hats, some light rain gear and bottled water. NO FOOD IS SOLD IN THE PARK.



**Theater** Originally a horse barn, it is now a media center and meeting place. There is a continuous looped 30 minute video entitled "The Life of the Elephant Seal" as well as other interesting displays about the surrounding area.

Ranger Office The Creamery, where the Dickerman/Steele Family made their famous cheese now houses the Park Ranger Headquarters.

**Drinking Water** Visitors can find water fountains in the plaza formed by the Ranger Office, Theater and Marine Education Center. Other than the fountain at the main restroom building, these are the only water fountains in the park. Bottled water is sold in the bookstore.

**Picnic Areas** There are two main picnic areas. The larger of the picnic areas is located near the Marine Education Center. It has a commanding view of the park and Año Nuevo Island, Año Nuevo Bay. A second picnic area is located near the parking lot.

**Restrooms** Flush toilet restrooms are located near the parking lot. The staging area has two chemical toilets. There are NO RESTROOMS in the Natural Preserve.

## **School Group Tour Opportunities**

Año Nuevo State Park is an amazing destination for school field trips. Teachers and students alike will find themselves immersed in a wild place just hours from their hometown classrooms. The park provides many educational opportunities to take what students learn in the classroom and give them the gift of real life examples outside of their textbooks. From wild marine mammals to sweeping landscapes of diverse ecosystems, Año Nuevo is the ultimate classroom waiting to be explored.

Año Nuevo's Natural Preserve area is available for tours year around. There are two distinct time periods in which visitation is allowed, the **Breeding Season** (Dec 15 through Mar 31) and the **Molting Season** (April 1 through Nov 30).

#### **The Breeding Season**

December 15 - March 31

The <u>Breeding Season requires</u> <u>reservations</u> and is by docent-guided tour only. Visitation is the highest during this season as this is when the elephant seals are most active. Those wishing to view the seals must be on a tour. Due to the tight schedules of seal tours, teachers are required to be aware of the materials in this manual and to make sure students are fully prepared.



#### The Molting Season

April 1-November 30

The Molting Season does not require reservations and is self-guided. During the spring, summer and fall months seals cluster along the beaches and molt their skin and fur. Docent guides may be requested by contacting the docent coordination office a minimum of two weeks in advance. There is no additional charge for the docent guide. The molting season receives fewer park visitors and allows more flexibility for school visits.



## **Molting Season Seal Viewing**

April 1 – November 30

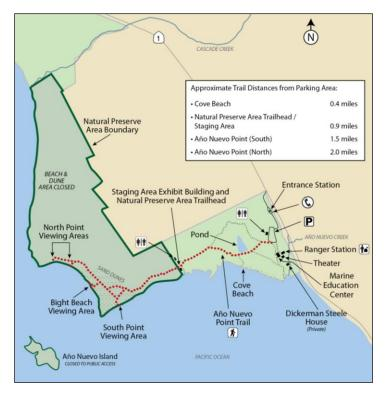
Every season at Año Nuevo brings new cycles to the park as well as a change of pace. The spring and fall can be a great time to visit the park, especially for schools that are limited in visiting during the winter or prefer more flexible viewing options.

The molting season self-guided tours are available from April 1 through November 30, seven days a week. Visitor permits are required to enter the Natural Preserve. Groups can obtain a free permit at the park Entrance Station or at the Marine Education Center between 9 am and 3:30 pm.

All visitors will need to leave the Natural preserve by 5pm. However, the rest of the park remains open until sunset.

## **Caution**

Due to the physical nature and total time requirements (2.0 hours) of the 3 mile hike, this program can be difficult for Kindergarten and Grades 1 - 3. Chaperones should be advised that strollers and umbrellas are not permitted in the wildlife areas.



### **Arrival at the Park**

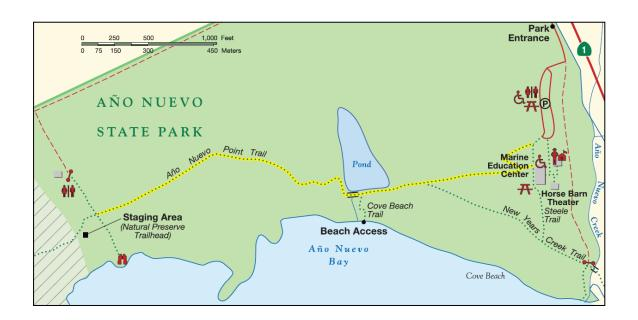
Upon arrival at the Entrance Station please inform the park attendant if you have arranged for a docent-led tour. You will then proceed to the parking lot.

Buses and large vehicles should park in the designated spots. Water and bathrooms are available immediately nearby.

The parking lot includes a picnic area, water fountain and restrooms, the only flush toilets on the premises. The



lower end of the parking lot leads to the Marine Education Center, another picnic area and access to the beach.



## **Docent-Led Group Tours**

Although the park is self-guided during this time, schools can contact the Docent Coordination office at (650) 879-2029 to request a docent-led tour of the park. These tours can be tailored to cover topics specially requested by teachers to support what students are learning in the classroom. There is no limitation to the size of your group. Please request a docent guide at least two weeks in advance.

If you are meeting docents to lead your group, you will meet them at the parking lot picnic tables. Teachers and group leaders can take this opportunity to discuss the day's hike with the docents.

Students will be broken into tour groups of around 20 plus two or more chaperones. One chaperone for each ten students is required although one chaperone for each five students is recommended. Please identify these groups before you arrive at the park.



It is the responsibility of the chaperone(s) to maintain disciplinary control of the group and enforce the docent's instructions at all times. This is very helpful to docents and can increase the benefits of the tour.

Name tags with first and last name and name of school are helpful.

## **Staging Area**



The Staging Area is located about half-way between the Marine Education Center and Año Nuevo Point. Groups pause here before they meet their docent naturalist and enter the natural preserve to begin the tour. While waiting for the tour to begin, students and teachers can discover several interpretive panels and objects on display.

Bathrooms are located nearby and are the

last opportunity to use a bathroom for the next 90 minutes. Teachers are advised to encourage all students to visit the bathrooms before the tours starts. There are no bathrooms in the preserve.

## **Danger Alerts**

Be aware of your surroundings at all times. You are in a "wild" environment. Be aware of possible sources of bodily injury.

- 1. Stay 25 feet back from cliff edges. Steep, unstable cliffs can crumble under your weight resulting in falls and serious injury.
- 2. **Respect the Sea**. Local waters are cold and rough. **Lifeguards are not available**. Beware of large waves that could knock you down and riptides that could sweep you out to sea.
- 3. **Poison Oak** grows along the trails leading to the natural preserve. Avoid touching the leaves and branches. The plant's oils will cause itching and blisters. If you suspect contact with poison oak wash the contacted area with COLD water and soap to remove as much of the oil as possible. Set aside any clothing as well to be washed.
- 4. **Ticks** are found throughout the park along trail edges. Stay on trails and avoid brushing against plants. Check clothing frequently to brush off any "tick hitchhikers".

Do a full body inspection when you return home.

## **Parking Fees**

Parking fees are waived for K-12 school programs.

#### **Contact Information**

Año Nuevo State Park 1 New Years Creek Road Pescadero, CA 95060

Docent Coordination Office (650) 879-2032 Entrance Station (650) 879-2025

## What to Bring

Weather and trail conditions are a major component of your visit. The weather can easily change from the parking lot to the seal viewing area: the temperature can change by more than 20 degrees; winds can go from a light breeze to 25 mph; completely sunny to dense fog or rain. Preparing students on what to bring is one of the secrets to a successful Año Nuevo visit.

#### Clothing/Footwear

Warm, layered clothing and sturdy footwear are a must.

The layered combination of t-shirt, sweater, hooded sweatshirt or hooded jacket, long pants, hat and rain resistant outer wear are recommended. Gloves and knit hats will help you stay warm.

Umbrellas are not allowed in the natural preserve. High winds can blow them away and endanger wildlife.



Footwear must be able to withstand gravel, mud, dirt and sandy surfaces. DO NOT ALLOW OPEN TOED SHOES OR SANDLES TO BE WORN. Waterproof footwear is recommended.

If rain if forecasted, consider bringing a "change of clothes & shoes" for the ride home. Travelling in wet clothing is not fun. Leave the change of clothes in the bus/car while on the tour.

#### Food & Drink

Food is not sold at the park. There are two picnic areas located near the parking lot and the Marine Education Center. Eating while in the natural preserve is prohibited. The staging area is a great place for snacking.

Bottled water is available for sale in the bookstore; water fountains are in the parking lot restrooms and in the courtyard near the park office. Carrying small quantities of water on the tour is recommended, especially on hot sunny days.

Consider bringing enough food/snacks/drinks to allow for a pre-tour snack and a post-tour snack. Please make sure all trash is disposed of in the proper containers.

#### Money

A small amount of money (less than \$10) for purchasing books, souvenirs, etc., is recommended.

#### **Backpacks**

Backpacks should be kept to a minimum in weight and volume. Pack only what you really need.

Possible items would include:

- Binoculars
- Cameras
- Sunscreen
- Alternate clothing items (hat, gloves, sweatshirt)
- Small quantity of water
- Study guide/worksheets

## What Not To Bring

- All electronic devices are prohibited on the tour. Cell phones, CD players, iPods, etc. should be left in the bus/car.
- Pets of any kind are not allowed in the natural preserve.

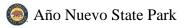
## **Overall Trip Planning**

Before bringing your class to Año Nuevo State Park, you may want to visit the park to become familiar with the area.

#### You will be on-site 4 to 5 hours.

Recommended time allotment considerations when you plan your trip...

- 1. Travel time to the park
- 2. Pre-tour activities (30 minutes to 1 hour)
  - Restroom break
  - Snack time
  - Visitor Center exhibits, park video
  - Visit Park Bookstore (recommend making purchases post-tour so you don't have to carry extra items in your pack)
- 3. Tour (2 ½ to 3 hours hours)
- 4. Post-tour activities (30-45 minutes)
  - Snack time
  - Restroom break
  - Last visit to the bookstore. (Note: Before going on your hike check to see when the store closes)



## **Año Nuevo Teacher Checklist**

☐ Determine desired tour date
☐ Determine total number of people taking the tour (Students + Chaperones + yourself)
☐ Recruit chaperones
☐ Contact the docent office if you want to arrange a docent led tour
☐ Arrange transportation by bus or private vehicles
☐ Issue parent consent form and student checklist to each student
☐ Prepare time line & responsibility checklist for your tour
☐ Prepare in school pre-tour lessons
☐ Review "Rules & Regulations" and "Danger Alerts" with students/chaperones the day of the tour.
☐ Review "What to Bring" and "What not to Bring" section with students the day prior to the tour. Provide parents with the lists for review with their children as part of the permission slip.
☐ Post tour review with students

## **Año Nuevo Student/Parent Checklist**

☐ Signed permission slip	
□ Prepare primary clothing/footwear ( <u>Dress in layers</u> ; clothes should be breathable as in cotton, multiple lighter layers are better than one heavy layer)  1. Jacket or Sweater with hood 2. Rain cover/coat (umbrellas are not allowed on trail) 3. Trail worthy shoeswater proof 4. Gloves 5. Hat	
☐ Prepare "change of clothing/footwear"  What will get wet and need to be changed for a comfortable ride home?	
<ul> <li>□ Prepare backpack items</li> <li>1. Binoculars</li> <li>2. Cameras</li> <li>3. Sunscreen</li> <li>4. Alternate clothing items (hat, gloves, sweatshirt)</li> <li>5. Small quantity of water</li> </ul>	
<ul> <li>□ Prepare Snacks &amp; Drinks (no food is sold at park, bottled water only, water fountain is available)</li> <li>1. Lunch or snack before the tour.</li> <li>2. Bottled water only during the tour</li> <li>3. Lunch or snack after the tour</li> </ul>	
☐ Money for Bookstore visit  1. Not more than \$10.00 recommended	
☐ Review "What to Bring" and "What not to Bring" section with students	
See teacher for list provided by the park or refer to park website.	